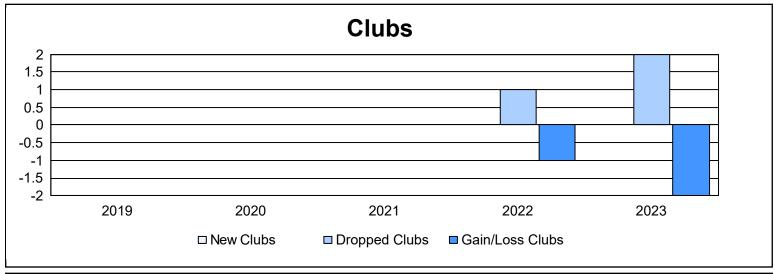
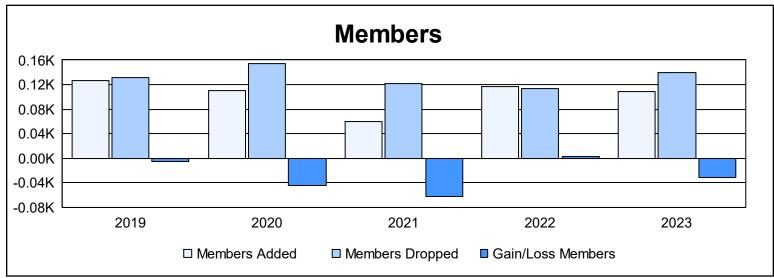
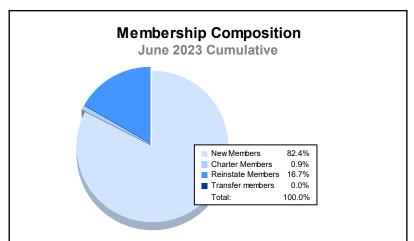
District 36 G

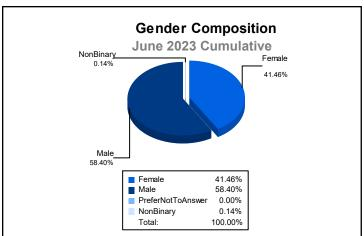
As of June 2023 Cumulative

Year	New Clubs	Dropped Clubs	Gain/ Loss Clubs	New Members	Charter Members	Reinstate Members	Transfer Members	Total Member Added	Total Members Dropped	Gain/ Loss Members
2018-2019	0	0	0	93	4	26	4	127	132	-5
2019-2020	0	0	0	83	0	28	0	111	155	-44
2020-2021	0	0	0	41	0	18	0	59	121	-62
2021-2022	0	1	-1	103	0	10	3	116	113	3
2022-2023	0	2	-2	89	1	18	0	108	139	-31
Average	0	1	-1	82	1	20	1	104	132	-28









MBR0065 Page 2 of 2 5/10/2024 0:27:41PM